The Resolvers We Use

G coff Huston APNIC

The DoH Debate

DNS over HTTPS (DoH) has excited a lot of reaction:

Some see this as trying to stop the widespread abuse of users via existing DNS inspection and manipulation practices (the "DNS Privacy" argument)

Some see this as browsers bypassing a diverse ISP DNS infrastructure and passing DNS traffic to a far smaller set of open resolver operators (the "DNS Centrality" argument)

DNS Centrality

• Will DoH make DNS Centrality "worse"?

Hard to say with knowing:

• How good/bad is DNS Centrality today?

Hard to answer without data:

• Can we measure DNS Centrality?

Measuring the Internet via its Users

At APNIC Labs we've been using online ads to measure the user's view of the Internet for some years

- We ask users to fetch a unique URL
- This involves a DNS resolution and a HTTP GET to our servers
- So we collect sets of DNS queries and user data
- We need to match the endpoint against the recursive resolver that performs the DNS query to the auth server

Users and Resolvers

These data sets also allow us to match

the IP address of the resolver that queries the authoritative name server (the "visible resolver")

to

- the IP address of the client plztform that retrieves the URL

Top 25 Resolvers - By IP Address

Rank	Resolver	Use %	AS	AS Name	
1	125.5.210.212	0.57%	AS7629	EPLDT, PH	
2	196.188.52.8	0.49%	AS24757	EthioNet-AS, ET	
3	202.56.215.67	0.34%	AS24560	Bharti Airtel, IN	
4	2401:4900:50:9::5	0.34%	AS9498	Bharti Airtel, IN	
5	129.205.112.254	0.28%	AS37148	Globa Com, NG	
6	101.95.144.211	0.27%	AS4812	China Telecom, CN	_
7	2405:200:160c:1957:78::6	0.27%	AS55836	Reliance Jio, IN	This list looks pretty
8	49.45.29.22	0.27%	AS55836	Reliance Jio, IN 🥿	strange!
9	2405:200:160c:1957:78::4	0.27%	AS55836	Reliance Jio, IN	011-01-02:
10	49.45.29.20	0.27%	AS55836	Reliance Jio, IN 🤇 🔪	
11	49.45.29.21	0.27%	AS55836	Reliance Jio, IN	A number of these resolvers
12	2405:200:160c:1957:78::5	0.26%	AS55836	Reliance Jio, IN	share the same subnet - are
13	221.228.15.194	0.25%	AS4134	Chinanet Backbone, CN	they different resolvers or
14	101.95.144.210	0.25%	AS4812	China Telecom, CN	part of a larger resolver
15	219.128.128.102	0.21%	AS58543	China Telecom, CN	
16	2405:200:1613:1957:78::4	0.20%	AS55836	Reliance Jio, IN	"farm"?
17	49.44.189.220	0.20%	AS55836	Reliance Jio, IN	
18	2405:200:1613:1957:78::5	0.20%	AS55836	Reliance Jio, IN	
19	49.44.189.221	0.20%	AS55836	Reliance Jio, IN	
20	49.44.189.222	0.20%	AS55836	Reliance Jio, IN	
21	2405:200:1613:1957:78::6	0.20%	AS55836	Reliance Jio, IN	
22	49.45.28.53	0.19%	AS55836	Reliance Jio, IN	
23	2405:200:1609:1957:78::5	0.19%	AS55836	Reliance Jio, IN	
24	2405:200:1609:1957:78::7	0.19%	AS55836	Reliance Jio, IN	
25	49.45.28.55	0.19%	AS55836	Reliance Jio, IN	

Top Resolvers - by Origin AS

Rank	Resolver	Use %	Open Resolver / AS
1	Google DNS	9.39%	GOOGLE, US
2	AS55836	7.89%	Reliance Jio, IN
3	AS4134	5.22%	ChinaNET Backbone, CN
4	AS4837	2.86%	China Unicom, CN
5	AS9498	2.17%	Bharti Airtel, IN
6	AS9808	1.66%	China Mobile, CN
7	114dn s	1.55%	ChinaNET Backbone, CN
8	OpenDNS	1.49%	OpenDNS, US
9	AS58543	1.47%	China Telecom, CN
10	AS24560	1.25%	Bharti Airtel, IN
11	dnspai	1.19%	China Telecom, CN
12	AS38266	1.10%	Vodafone India, IN
13	OneDns	1.01%	China Unicom Beijing Province Network, CN
14	AS8151	0.92%	Uninet, MX
15	AS45271	0.88%	Idea Cellular, IN
16	AS56040	0.83%	China Mobile, CN
17	AS7922	0.79%	Comcast, US
18	Cloudflare	0.76%	Cloudflare, US
19	Level3	0.76%	Level 3, US
20	AS23693	0.73%	Telekomunikasi Selular, ID
21	AS56046	0.71%	China MobilE, CN
22	AS9121	0.66%	TTNET, TR
23	AS17974	0.65%	Telekomunikasi Indonesia, ID
24	AS7629	0.63%	EPLDT, PH
25	AS132199	0.58%	Globe Telecom, PH

First Resolver or Full Resolver Set?

- End hosts are often configured with 2 or more recursive resolvers
- Is there much of a change in the use of recursive resolvers when we look at this full resolver set?
- Lets re-run this test with an authoritative name server that always returns the SERVFAIL response code

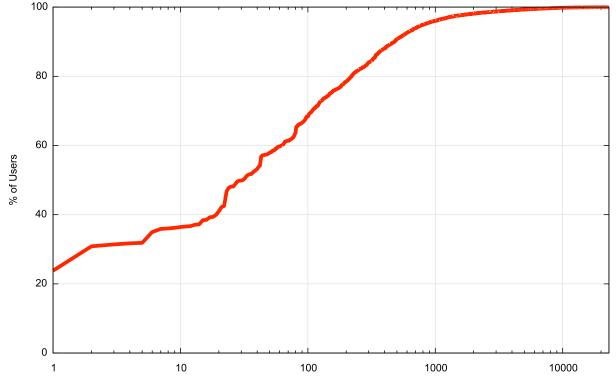
Top Resolvers - by Origin AS

Resolver	Use %	Open Resolver / AS
		Google, US
AS55836	7.92%	Reliance Jio Infocomm Limited
AS4134	5.59%	ChinaNET Backbone, CN
AS4837	3.14%	China Unicom, CN
114dns	3.13%	ChinaNET, CN
AS9498	2.90%	Bharti Airtel IN
opendns	2.56%	OpenDNS, US
AS24560	2.54%	Bharti Airtel, IN
AS9808	1.87%	China Mobile, CN
level3	1.54%	Level 3, US
AS58543	1.53%	China Telecom, CN
dnspai	1.37%	China Telecom, CN
cloudflare	1.23%	Cloudflare, US
onedns	1.20%	China Unicom, CN
AS38266	1.10%	Vodafone India, IN
AS56046	1.05%	China Mobile, CN
AS8151	1.00%	Uninet, MX
AS56040	0.96%	China Mobile, CN
AS45271	0.91%	Idea Cellular, N
AS7922	0.80%	Comcast, US
AS23693	0.73%	Telekomunikasi Selular, ID
AS7629	0.70%	EPLDT, PH
AS9121	0.68%	TTNET, TR
AS17974	0.66%	Telekomunikasi Indonesia, ID
AS132199	0.58%	Globe Telecom, PH
	googlepdns AS55836 AS4134 AS4837 114dns AS9498 opendns AS24560 AS9808 level3 AS58543 dnspai cloudflare onedns AS38266 AS56046 AS56040 AS45271 AS7922 AS23693 AS7629 AS9121 AS17974	googlepdns22.84%AS558367.92%AS41345.59%AS48373.14%114dns3.13%AS94982.90%opendns2.56%AS245602.54%AS98081.87%level31.54%AS585431.37%cloudflare1.23%onedns1.20%AS382661.10%AS560461.05%AS452710.91%AS79220.80%AS236930.73%AS76290.70%AS179740.66%

Infocomm Limited, IN Full Resolver Set

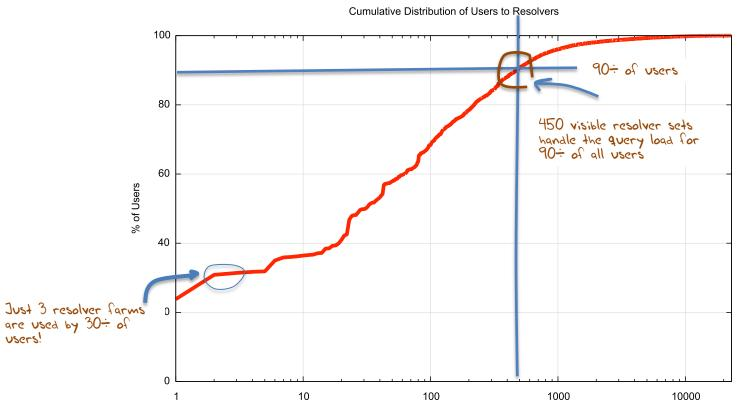
Resolver Distribution

Cumulative Distribution of Users to Resolvers



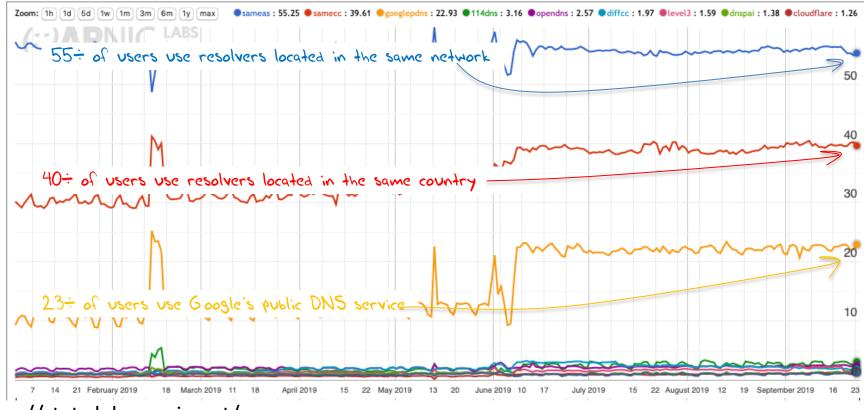
Number of Resolver Sets"

Resolver Distribution



Number of Resolver Sets"

Counting Resolver Use



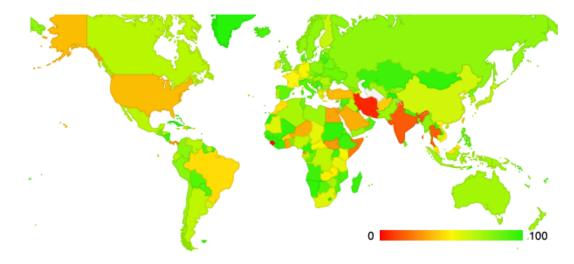
https://stats.labs.apnic.net/rvrs

Mapping Open Resolvers

For each country can we show the distribution of the resolvers used by users located within that country?

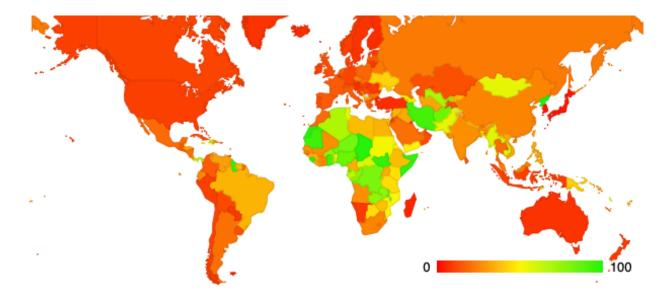
Mapping Open Resolvers

%Clients using ISP resolvers per Economy

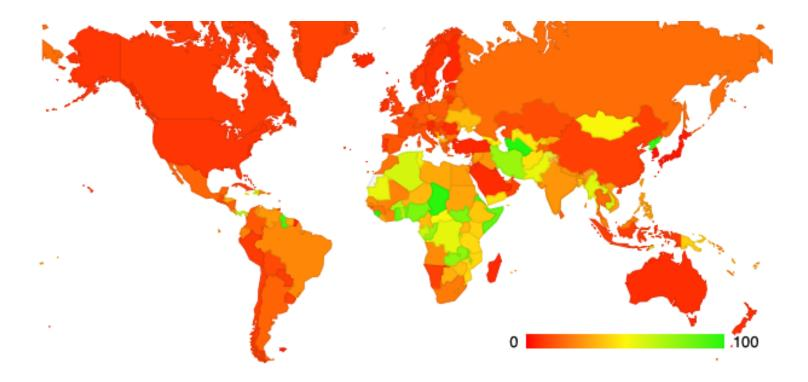


Mapping Open Resolvers

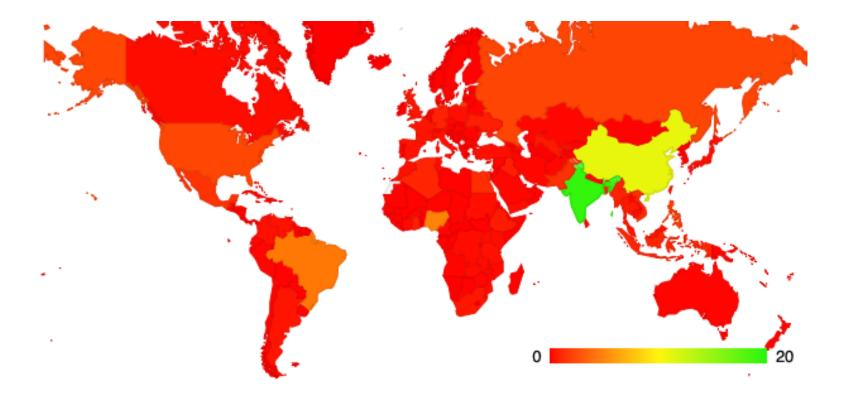
%Clients using Open Resolvers per Economy



Where is Google's DNS used?



Where are Google's DNS Users?

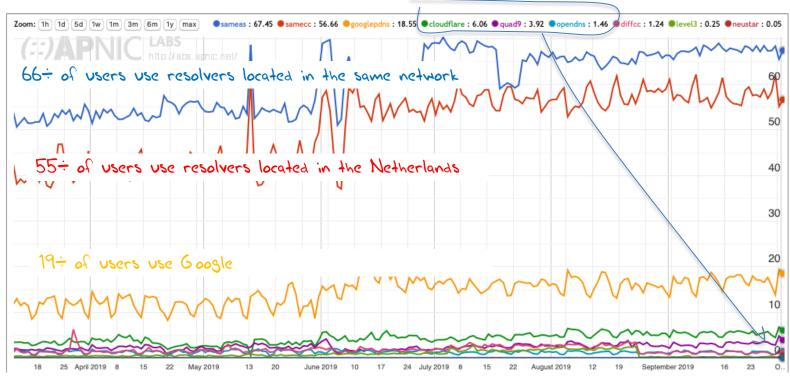


Why is this happening?

- At lot of this story is Google's Public DNS, which now has a "market share" of more than 9% of the entire Internet's user population for first query, and included in 23% of all users' full resolver sets
 - In some cases individual users may want to circumvent content control via national DNS filtering measures
 - In other cases ISPs redirecting queries towards Google, as its cheaper than running a local recursive DNS resolver service!
 - Most users never twiddle the knobs so its ISP / application settings rather than user settings that lie behind this resolver distribution

Netherlands

All Resolvers



DNS Centrality?

Today: Not really

- Google's service is used largely because ISPs (and some applications) direct queries to their service
- All other open resolvers have negligible market share from an Internet-wider perspective

Where is the DNS heading?

- Is the DNS under pressure to aggregate to ever larger resolvers and server farms?
- What is the economic model of name resolution in a highly aggregated environment? Will resolver operators rely on data mining of queries to generate revenue streams?
- Is it possible to reduce the information exposure while still using common resolver caches?
- What is the nature of the trade-off between resolution performance and information leakage in DNS resolution?
- Will application-specific name realms take over this space? Are we seeing the end of the current model of a single infrastructure-level DNS?

